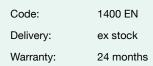


High-Precision Resistance Decade and Calibrator

Model 1405 Model 1406 Model 1407









 Range
 1405
 10 mΩ to >3 kΩ

 Range
 1406
 10 mΩ to 100 kΩ

 Range
 1407
 100 mΩ to 1 MΩ

Accuracy 1405/06/07 0.01 %

Temperature coefficient

 $1405/06/07 \qquad \leq 2 \;\; ppm/K$

Stability < 0.01 % resp.</p>

Application

The model 1405 tests and calibrates quickly and easily displays, in control and process technology which is working on a resistance thermometer basis.

The field of application of the precision decade model 1406/07 reaches from general precision measuring to simulation of a variety of measuring transducers, such as for example strain gage transducers, resistance thermometers, hygrometers and others.

Description

The decade resistors are wire-wound resistors and consist of low-capacity and low-conductivity wire coiling made of ZERANIN® resp. MANGANIN®.

An especially developed precision stepping switch with highquality contact materials and optimal brush construction guarantees very good reproducibility.

The design of the decade model 1405 enables its use not only as precision decade resistor but also precision calibrator for all standard commercial thermometers. Two fixed series resistors of 1 k Ω serve the simulation of Pt 1000 and Pt 2000 resistance thermometers. The four connection sockets provide the possibility of simple simulation of resistance thermometers operated in four-wire technology.

As regards accuracy, stability and reliability, the decades model 1406/07 are designed to meet high-standard requirements.

Technical Data

model 1406 10 M Ω ... 100 K Ω model 1407 100 m Ω ... 1 M Ω

Zero resistance of the

complete resistance box: $< 10 \text{ m}\Omega$ Resistance tolerance: $\pm 0.01 \%$

in the main steps (see table below)

Calibration: in Ohm absolute at 23 °C

Resistance material: ZERNANIN®, MANGANIN® or ISAOHM®

Temperature coefficient:

in the range $\,$ 10 x 100 $\,k\Omega$ $\,$ $\,$ $\,$ $\,$ $\,$ $\,$ 5 ppm/K in the ranges 10 x $\,$ 1 $\,$ Ω to 10 x 10 $\,k\Omega \leq \,$ 2 ppm/K in the ranges 10 x $\,$ 10 m Ω to 10 x 100 m Ω <10 ppm/K

Long-term stability: < 0.01 %

Power dissipation: 0.4 W per step = 4 W/decade
Operating voltage: 500 V max.

Test voltage: 2800 VDC

Design and construction: according to DIN EN 60477
Switching arrangement: short-circuiting between two neighbouring

Switching arrangement: snort-circuiting between two neighbouring

Switch positions: 12, limited to 11 steps
Contact material: Ag plated on E-Cu, slider pack, solid silver

Operating moment: approx. 0.1 Nm

Dimensions (length by height by depth): 433 x 95 x 120 [mm]

Weight: approx. 2.8 kg

Order Information

Precision resistance decade including DKD/DAkkS Calibration Certificate Model 1405

Precision resistance decade

including DKD/DAkkS Calibration Certificate Model 1406

Precision resistance decade

including DKD/DAkkS Calibration Certificate Model 1407

Accessories

Assembly set for 19" rack mounting Model 1491
Leather case Model 1495

DKD/DAkkS Calibration Certificate

burster präzisionsmesstechnik is an accredited calibration laboratory entitled to perform calibrations within the accredited measurands and measurement ranges and to issue an internationally recognized DKD/DAkkS Calibration Certificate.

The Calibration Certificate shows the values for the resistance in 10 switch positions of each decade and the inherent relative uncertainty. As experience has shown, the relative uncertainty in the upper decades amounts to only 1/5 to 1/20 of the respective error tolerance. More precise knowledge of resistance values thus means a veritable increase in value of the instrument.

Order Code 14 DKD-1405

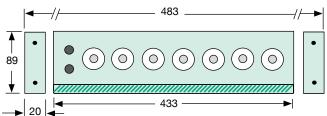
14 DKD-1406

14 DKD-1407

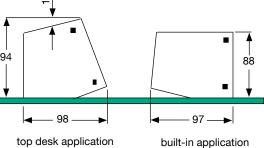
Error tolerance, load

1405	1406	1407	Value	Tolerance 1405/06/07	Max. Load Current [mA]
Х	Х		10 x 0.01 Ω	± 2 %	2000
X	Х	Х	10 x 0.1 Ω	± 0.5 %	2000
Х	Х	Х	10 x 1.0 Ω	± 0.05 %	600
X	Х	Х	10 x 10 Ω	± 0.02 %	200
Х	Х	Х	10 x 100 Ω	± 0.01 %	60
	Х	X	10 x 1 kΩ	± 0.01 %	20
	Х	Х	10 x 10 kΩ	± 0.01 %	6
		Х	10 x 100 kΩ	± 0.02 %	2
Х			2 x 1 kΩ	± 0.02 %	15
X			4 x 10 Ω	± 0.1 %	150

Housing



•



Dimensions given in mm.